AWK-1161C Series

Entry-level 1-port industrial IEEE 802.11ax wireless clients



Features and Benefits

- High-speed IEEE 802.11ax Wi-Fi
- Selectable dual-band Wi-Fi with data rates up to 1,201 Mbps
- · Latest WPA3 encryption for enhanced wireless network security
- Universal (UN) models with configurable country or region code for more flexible deployment
- Easy network setup with Network Address Translation (NAT)
- Millisecond-level Client-based Turbo Roaming¹
- Built-in 2.4 GHz and 5 GHz band pass filter for more reliable wireless connections
- -40 to 75°C wide operating temperature range (-T models)
- · Integrated antenna isolation

Certifications









Introduction

The AWK-1161C Series industrial wireless client is designed to meet the growing need for efficient data transmissions in high-density deployments scenarios through IEEE 802.11ax (Wi-Fi 6) technology. The AWK-1161C is compliant with industrial standards and approvals covering operating temperature, power input voltage, surge, ESD, and vibration. The compact form factor with DIN-rail or optional wall mounting easily fits into industrial machines or control cabinets, offering reliable wireless connectivity. The AWK-1161C can operate on the 2.4 or 5 GHz band and is backwards compatible with existing 802.11a/b/g/n/ac deployments to future-proof your wireless investments.

Advanced 802.11ax Industrial Wireless Solution

- 802.11ax Wi-Fi 6 compliant client backwards compatible with Wi-Fi 4/ Wi-Fi 5 for flexible deployment
- DFS channel support allows a wider range of 5 GHz channel selection to avoid interference from existing wireless infrastructure
- Wi-Fi 6 OFDMA (Orthogonal Frequency-Division Multiple Access) technology enables concurrent communication with multiple clients for improved network efficiency
- Wi-Fi 6 TWT (Target Wake Time) technology facilitates better scheduling and longer device battery life

Advanced Wireless Technology

• Seamless roaming with client-based Turbo Roaming¹ for < 150 ms roaming recovery time between APs

Industrial Ruggedness

- Integrated antenna isolation designed to provide protection against external electrical interference
- -40 to 75°C wide operating temperature (-T) models for smooth wireless communication in harsh environments

Specifications

WLAN Interface

WLAN Standards	2.4 GHz: 802.11ax with 1024 QAM support, 20/40 MHz 5 GHz: 802.11ax with 1024 QAM support, 20/40/80 MHz
Frequency Band for US (20 MHz operating channels)	AWK-1161C-US models only: 2.412 to 2.462 GHz (11 channels) 5.180 to 5.240 GHz (4 channels)

The Turbo Roaming recovery time indicated herein is an average of test results documented, in optimized conditions, across APs configured with interference-free 20-MHz RF channels, WPA2-PSK security, and default Turbo Roaming parameters. The clients are configured with 3-channel roaming at 100 Kbps traffic load. Other conditions may also impact roaming performance. For more information about Turbo Roaming parameter settings, refer to the product manual.



\$2.00 to 5.20 of ta (1 channels)		
2.41 2 to 2.472 GHz (13 channels) 5.280 to 5.320 GHz (4 channels) 5.280 to 5.320 GHz (5 channels) 5.280 to 5.320 GHz (5 channels) 5.280 to 5.325 GHz (5 channels) 5.280 to 5.280 t		5.500 to 5.700 GHz (11 channels) ²
### WPA/WPA2/WPA3-Personal Transmission Rate 2.4 GHz: Up to 573.5 Mbps 5 GHz: Up to 173.5 Mbps 18a1.5 dBm @ 6 Mbps 18a1.5 dB	Frequency Band for UN (20 MHz operating channels)	2.412 to 2.472 GHz (13 channels) 5.180 to 5.240 GHz (4 channels) 5.260 to 5.320 GHz (4 channels) ² 5.500 to 5.700 GHz (11 channels) ² 5.745 to 5.825 GHz (5 channels)
Up to 673.5 Mbps 5 GHz: Up to 1,201 Mbps Transmitter Power for 802.11a (Dual Chain) 18±1.5 dBm @ 6 Mbps 18±1.5 dBm @ MCS7 20 MHz 18±1.5 dBm @ MCS7 20 MHz 18±1.5 dBm @ MCS7 40 MHz 18±1.5 dBm @ MCS9 40 MHz 18±1.5 dBm @ M	Wireless Security	WPA/WPA2/WPA3-Enterprise (IEEE 802.1X/RADIUS, TKIP, AES)
18±1.5 dBm @ 54 Mbps	Transmission Rate	Up to 573.5 Mbps 5 GHz:
18±1.5 dBm @ MCS9 40 MHz 18±1.5 dBm @ MCS9 20 MHz 18±1.5 dBm @ MCS9 20 MHz 18±1.5 dBm @ MCS9 40 MHz 18±1.5 dBm @ MCS9 80 MHz 18±1.5 dBm @ MCS9 40 MHz 18±1.5 dBm @ M	Transmitter Power for 802.11a (Dual Chain)	
18±1.5 dBm @ MCS8 20 MHz 18±1.5 dBm @ MCS9 40 MHz 18±1.5 dBm @ MCS9 40 MHz 18±1.5 dBm @ MCS9 80 MHz 18±1.5 dBm @ MCS9 20 MHz 17±1.5 dBm @ MCS9 120 MHz 17±1.5 dBm @ MCS9 40 MHz 18±1.5 dBm @ MCS9 40 MHz 18±1.5 dBm @ MCS9 80 MHz 17±1.5 dBm @ MCS9 80 MHz 17±1.5 dBm @ MCS9 80 MHz 17±1.5 dBm @ MCS9 80 MHz 18±1.5 dBm @ MCS9	Transmitter Power for 802.11n (5 GHz, Dual Chain)	18±1.5 dBm @ MCS7 20 MHz 18±1.5 dBm @ MCS0 40 MHz
17±1.5 dBm @ MCS11 20 MHz 18±1.5 dBm @ MCS0 40 MHz 17±1,5 dBm @ MCS0 80 MHz 17±1.5 dBm @ MCS0 80 MHz 17±1.5 dBm @ MCS11 80 MHz 18±1.5 dBm @ MCS11 80 MHz 17±1.5 dBm @ MCS11 80 MHz 17±1.5 dBm @ MCS11 80 MHz 18±1.5 dBm @ 11 Mbps 18±1.5 dBm @ 11 Mbps 18±1.5 dBm @ 6 Mbps 18±1.5 dBm @ 6 Mbps 18±1.5 dBm @ MCS0 20 MHz 18±1.5 dBm @ MCS0 20 MHz 18±1.5 dBm @ MCS0 40 MHz 18±1.5 dBm @ MCS7 40 MHz 18±1.5 dBm @ MCS7 40 MHz 18±1.5 dBm @ MCS0 20 MHz 18±1.5 dBm @ MCS0 20 MHz 18±1.5 dBm @ MCS0 40 MHz 18±1.	Transmitter Power for 802.11ac (Dual Chain)	18±1.5 dBm @ MCS8 20 MHz 18±1.5 dBm @ MCS0 40 MHz 18±1.5 dBm @ MCS9 40 MHz 18±1.5 dBm @ MCS0 80 MHz
18±1.5 dBm @ 11 Mbps Transmitter Power for 802.11g (Dual Chain) 18±1.5 dBm @ 6 Mbps 18±1.5 dBm @ 54 Mbps Transmitter Power for 802.11n (2.4 GHz, Dual Chain) 18±1.5 dBm @ MCS0 20 MHz 18±1.5 dBm @ MCS0 40 MHz 18±1.5 dBm @ MCS7 40 MHz Transmitter Power for 802.11ac (2.4 GHz, Dual Chain) 18±1.5 dBm @ MCS0 20 MHz 18±1.5 dBm @ MCS0 40 MHz 18±1.5 dBm @ MCS7 40 MHz Transmitter Power for 802.11ax (2.4 GHz, Dual Chain) 18±1.5 dBm @ MCS0 20 MHz 18±1.5 dBm @ MCS0 40 MH	Transmitter Power for 802.11ax (Dual Chain)	17±1.5 dBm @ MCS11 20 MHz 18±1.5 dBm @ MCS0 40 MHz 17±1,5 dBm @ MCS11 40 MHz 18±1.5 dBm @ MCS0 80 MHz
Transmitter Power for 802.11n (2.4 GHz, Dual Chain) 18±1.5 dBm @ MCS0 20 MHz 18±1.5 dBm @ MCS0 20 MHz 18±1.5 dBm @ MCS0 40 MHz 18±1.5 dBm @ MCS0 40 MHz 18±1.5 dBm @ MCS0 20 MHz 18±1.5 dBm @ MCS0 20 MHz 18±1.5 dBm @ MCS0 40 MHz 18±1.5 dBm @ MCS0 40 MHz 18±1.5 dBm @ MCS0 20 MHz 18±1.5 dBm @ MCS0 20 MHz 18±1.5 dBm @ MCS0 40 MHz 18±1.5 dBm @ MCS11 40 MHz	Transmitter Power for 802.11b (Dual Chain)	·
18±1.5 dBm @ MCS7 20 MHz 18±1.5 dBm @ MCS0 40 MHz 18±1.5 dBm @ MCS7 40 MHz Transmitter Power for 802.11ac (2.4 GHz, Dual Chain) 18±1.5 dBm @ MCS0 20 MHz 18±1.5 dBm @ MCS0 20 MHz 18±1.5 dBm @ MCS0 40 MHz 18±1.5 dBm @ MCS7 40 MHz 18±1.5 dBm @ MCS7 40 MHz 18±1.5 dBm @ MCS7 40 MHz Transmitter Power for 802.11ax (2.4 GHz, Dual Chain) 18±1.5 dBm @ MCS0 20 MHz 18±1.5 dBm @ MCS0 20 MHz 18±1.5 dBm @ MCS1 20 MHz 18±1.5 dBm @ MCS1 40 MHz	Transmitter Power for 802.11g (Dual Chain)	
Chain) 18±1.5 dBm @ MCS8 20 MHz 18±1.5 dBm @ MCS0 40 MHz 18±1.5 dBm @ MCS7 40 MHz Transmitter Power for 802.11ax (2.4 GHz, Dual Chain) 18±1.5 dBm @ MCS0 20 MHz 18±1.5 dBm @ MCS01 20 MHz 18±1.5 dBm @ MCS0 40 MHz	Transmitter Power for 802.11n (2.4 GHz, Dual Chain)	18±1.5 dBm @ MCS7 20 MHz 18±1.5 dBm @ MCS0 40 MHz
Chain) 18±1.5 dBm @ MCS11 20 MHz 18±1.5 dBm @ MCS0 40 MHz 18±1.5 dBm @ MCS11 40 MHz Receiver Sensitivity for 802.11a (measured at 5.680 Typ88 @ 6 Mbps		18±1.5 dBm @ MCS8 20 MHz 18±1.5 dBm @ MCS0 40 MHz
		18±1.5 dBm @ MCS11 20 MHz 18±1.5 dBm @ MCS0 40 MHz
	· ·	

^{2.} DFS (Dynamic Frequency Selection) channel support: In AP mode, when a radar signal is detected, the device will automatically switch to another channel. However, according to regulations, after switching channels, a 60-second availability check period is required before starting the service.



Receiver Sensitivity for 802.11n (5 GHz; measured at 5.680 GHz)	Typ88 dBm @ MCS0 20 MHz Typ68 dBm @ MCS7 20 MHz Typ84 dBm @ MCS0 40 MHz Typ66 dBm @ MCS7 40 MHz
Receiver Sensitivity for 802.11ac (5 GHz)	Typ88 dBm @ MCS0 20 MHz Typ65 dBm @ MCS8 20 MHz Typ85 dBm @ MCS0 40 MHz Typ60 dBm @ MCS9 40 MHz Typ81 dBm @ MCS0 80 MHz Typ55 dBm @ MCS9 80 MHz
Receiver Sensitivity for 802.11ax (5 GHz)	Typ88 dBm @ MCS0 20 MHz Typ59 dBm @ MCS11 20 MHz Typ85 dBm @ MCS0 40 MHz Typ56 dBm @ MCS11 40 MHz Typ581 dBm @ MCS0 80 MHz Typ81 dBm @ MCS0 80 MHz Typ52 dBm @ MCS11 80 MHz
Receiver Sensitivity for 802.11b (measured at 2.437 GHz)	Typ96 dBm @ 1 Mbps Typ88 dBm @ 11 Mbps
Receiver Sensitivity for 802.11g (measured at 2.437 GHz)	Typ90 dBm @ 6 Mbps Typ74 dBm @ 54 Mbps
Receiver Sensitivity for 802.11n (2.4 GHz; measured at 2.437 GHz)	Typ90 dBm @ MCS0 20 MHz Typ70 dBm @ MCS7 20 MHz Typ87 dBm @ MCS0 40 MHz Typ69 dBm @ MCS7 40 MHz
Receiver Sensitivity for 802.11ac (2.4 GHz)	Typ90 dBm @ MCS0 20 MHz Typ66 dBm @ MCS6 20 MHz Typ87 dBm @ MCS0 40 MHz Typ63 dBm @ MCS9 40 MHz
Receiver Sensitivity for 802.11ax (2.4 GHz)	Typ90 dBm @ MCS0 20 MHz Typ59 dBm @ MCS11 20 MHz Typ87 dBm @ MCS0 40 MHz Typ56 dBm @ MCS11 40 MHz
WLAN Operation Mode	Client Client-Router Slave Sniffer
Antenna	External, 2/2 dBi Omni-directional
Antenna Connectors	2 RP-SMA female
Ethernet Interface	
Standards	IEEE 802.3 for 10BaseT IEEE 802.3u for 100BaseT(X) IEEE 802.3ab for 1000BaseT(X) IEEE 802.3az for Energy-Efficient Ethernet IEEE 802.1Q for VLAN Tagging IEEE 802.1X for authentication
10/100/1000BaseT(X) Ports (RJ45 connector)	1



Ethernet Software Features

Ethernet Software Features	
Management	DHCP Server DHCP Client DNS HTTP IPv4 LLDP SMTP SMMPv1/v2c/v3 Syslog TCP/IP Telnet UDP VLAN MXconfig
Routing	Port forwarding Static Route NAT
Security	HTTPS/SSL RADIUS SSH Certificate Management
Time Management	SNTP Client
Firewall	
Filter	ICMP MAC address IP protocol Port-based Wi-Fi ACL
Serial Interface	
Console Port	RS-232 8-pin RJ45
USB Interface	
Storage Port	USB Type A
LED Interface	
LED Indicators	PWR, WLAN, SYSTEM
Input/Output Interface	
Buttons	Reset button
Physical Characteristics	
Housing	Metal
IP Rating	IP30
Dimensions	AWK-1161C models: 60 x 100 x 34.2 mm (2.36 x 3.94 x 1.35 in) AWK-1161C-T models: 60 x 100 x 47.2 mm (2.36 x 3.94 x 1.86 in)
Weight	AWK-1161C models: 330 g (0.73 lb) AWK-1161C-T models: 387.5 g (0.85 lb)
Installation	DIN-rail mounting Wall mounting (with optional kit)
Power Parameters	
Input Current	9 to 30 VDC, 1.57 to 0.47 A
Input Voltage	9 to 30 VDC



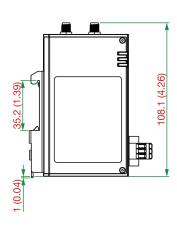
Power Connector	1 removable 3-contact terminal block(s)
Power Consumption	14 W (max.)
Environmental Limits	
Operating Temperature	Standard Models: -25 to 60°C (-13 to 140°F) Wide Temp. Models: -40 to 75°C (-40 to 167°F)
Storage Temperature (package included)	-40 to 85°C (-40 to 185°F)
Ambient Relative Humidity	5 to 95% (non-condensing)
Standards and Certifications	
EMC	EN 61000-6-2/-6-4 EN 55032/35
ЕМІ	CISPR 32, FCC Part 15B Class A
EMS	IEC 61000-4-2 ESD: Contact: 8 kV; Air: 15 kV IEC 61000-4-3 RS: 80 MHz to 1 GHz: 10 V/m IEC 61000-4-4 EFT: Power: 2 kV; Signal: 1 kV IEC 61000-4-5 Surge: Power: 2 kV; Signal: 1 kV IEC 61000-4-6 CS: 10 V/m IEC 61000-4-8 PFMF: 30 A/m
Road Vehicles	E mark E1
Safety	IEC 62368-1 UL 62368-1
Vibration	IEC 60068-2-6
Radio	EN 300 328, EN 301 489-1/17, EN 301 893, ANATEL, FCC, MIC, NCC, RCM, SRRC, WPC, KC, NBTC, IC
МТВБ	
Time	4,002,106 hrs
Standards	Telcordia SR332
Warranty	
Warranty Period	5 years
Details	See www.moxa.com/warranty
Package Contents	
Device	1 x AWK-1161C Series wireless client
Installation Kit	1 x DIN-rail kit
Antenna	2 x 2.4/5 GHz antenna
Documentation	1 x quick installation guide 1 x warranty card

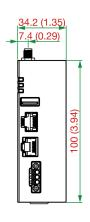


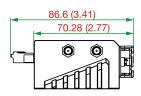
Dimensions

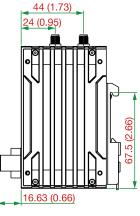
Standard Models

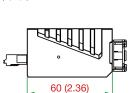
Unit: mm (inch)

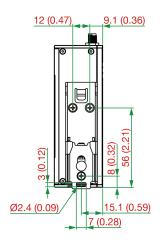






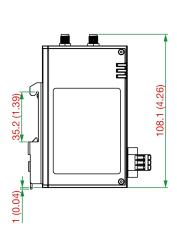


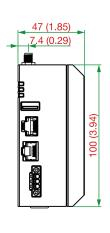


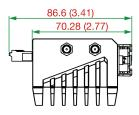


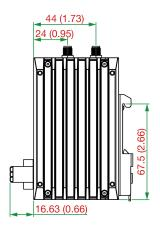
Wide Temperature (-T) Models

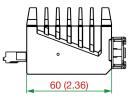
Unit: mm (inch)

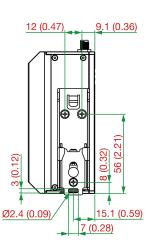












Ordering Information

Model Name	Band	Standards	Operating Temp.
AWK-1161C-UN	UN	802.11ax (Wi-Fi 6)	-25 to 60°C
AWK-1161C-UN-T	UN	802.11ax (Wi-Fi 6)	-40 to 75°C
AWK-1161C-US	US	802.11ax (Wi-Fi 6)	-25 to 60°C
AWK-1161C-US-T	US	802.11ax (Wi-Fi 6)	-40 to 75°C

Accessories (sold separately)

Antennas

ANT-WSB-PNF-12-02	12 dBi at 2.4 GHz, N-type (female), single-band directional antenna
ANT-WSB5-PNF-16	16 dBi at 5 GHz, N-type (female), single-band directional antenna
ANT-WDB-ONM-0707	07 dBi at 2.4 GHz and 07 dBi at 5 GHz, N-type (male), dual-band omnidirectional antenna
ANT-WDB-PNF-1011	10 dBi at 2.4 GHz and 11 dBi at 5 GHz, N-type (female), dual-band directional antenna
ANT-WDB-ONF-0709	7 dBi at 2.4 GHz or 9 dBi at 5 GHz, N-type (female), dual-band, omnidirectional antenna
ANT-WDB-ANM-0306	3 dBi at 2.4 GHz or 6 dBl at 5 GHz, N-type (male), omnidirectional antenna
ANT-WDB-ARM-02	2 dBi at 2.4 GHz or 2 dBi at 5 GHz, RP-SMA (male) omnidirectional rubber-duck antenna
ANT-WDB-ARM-0202	2 dBi at 2.4 GHz or 2 dBi at 5 GHz, RP-SMA (male), dual-band, omnidirectional antenna
ANT-WSB-AHRM-05-1.5m	5 dBi at 2.4 GHz, RP-SMA (male), omnidirectional/dipole antenna, 1.5 m cable
MAT-WDB-CA-RM-2-0205	2.4/5 GHz, ceiling antenna, 2/5 dBi, MIMO 2x2, RP-SMA-type (male)
MAT-WDB-DA-RM-2-0203-1m	2.4/5 GHz, desktop antenna, 2/3 dBi, MIMO 2x2, RP-SMA-type (male), 1 m cable
MAT-WDB-PA-NF-2-0708	2.4/5 GHz, panel antenna, 7/8 dBi, MIMO 2x2, N-type (female)
ANT-WDB-ANM-0502	5 dBi at 2.4 GHz or 2 dBl at 5 GHz, N-type (male), omnidirectional antenna

Wireless Antenna Cables

A-CRF-RFRM-R4-150	Wireless antenna cable with RP-SMA (female) to RP-SMA (male) connectors, magnetic base, RG-174 type, $1.5\ \mathrm{m}$
A-CRF-RMNM-L1-300	N-type (male) to RP SMA (male) LMR-195 Lite cable, 3 m
A-CRF-RMNM-L1-600	N-type (male) to RP SMA (male) LMR-195 Lite cable, 6 m
A-CRF-RMNM-L1-900	N-type (male) to RP SMA (male) LMR-195 Lite cable, 9 m

Surge Arrestors

A-SA-NMNF-02	0 to 6 GHz, N-type (male) to N-type (female) surge arrester
A-SA-NFNF-02	0 to 6 GHz, N-type (female) to N-type (female) surge arrester

Wireless Terminating Resistors

A-TRM-50-NM	50-ohm termination resistor with N-type male connector

Wall-Mounting Kits

WK-56-01	Wall-mounting kit with 2 plates (56 x 33.3 x 2 mm) and 4 screws

© Moxa Inc. All rights reserved. Updated Jun 21, 2024.

This document and any portion thereof may not be reproduced or used in any manner whatsoever without the express written permission of Moxa Inc. Product specifications subject to change without notice. Visit our website for the most up-to-date product information.

